

QualityAssuranceModule

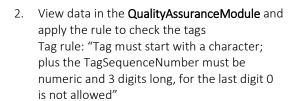
Use Case 1: Check syntax of SmartPlant P&ID equipment tags

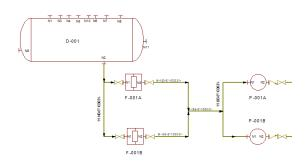
CHALLENGE

It is always a challenge to keep track if all tags apply to the naming convention which is mandatory for the project; users can make mistakes when they key in the different attributes the tags are made of.

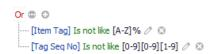
WORKFLOW STEPS

1. Extract source data from SmartPlant P&ID using **PID ReportAdapter**





	Drawing Name	Item Tag	Tag Prefix	Tag Seq No	Tag Suffix	Equip Class
٩						
١	Po Wa	-168		168		Heat Transfer Equipment
	Po Wa	F-001A	F	001	A	Mechanical Equipment
	Po Wa	F-001B	F	001	В	Mechanical Equipment
	Po Wa	P-001B	P	001	В	Mechanical Equipment
	Po Wa	P-001A	Р	001A		Mechanical Equipment
	Po Wa	D-001	D	00	1	Vessel Equipment



3. Create Excel report from the QualityAssuranceModule

1	А	В	С	D	E	F
1	Drawing Name	ItemTag	Tag Prefix	Tag Sequence No	Tag Suffix	Equipment Class
2	Po Wa	-168		168		Heat Transfer Equipme
3	Po Wa	F-001A	F	001	A	Mechanical Equipment
4	Po Wa	F-001B	F	001	В	Mechanical Equipment
5	Po Wa	P-001B	P	001	В	Mechanical Equipment
6	Po Wa	P-001A	P	001A		Mechanical Equipment
7	Po Wa	D-001	D	00	1	Vessel Equipment

SOLUTION

- The **QualityAssuranceModule** makes it easy to identify the tags which are not compliant with the naming convention; these tags can be exported to an Excel report
- This type of report can be handed out to the contractors (or to other inhouse departments) with the goal to have the data reworked so that it complies with the rules

About CAXperts

Our mission is to improve the productivity of our clients by simplifying key tasks and processes. To achieve this we use our detailed knowledge of engineering systems and work processes to deliver engineered efficiency. Learn more at www.caxperts.com

Contact & information:

CAXperts GmbH Carl-Zeiss-Ring 4
P.: +49 89 96 97 72 0 85737 Ismaning – Germany

www.caxperts.com/prinfo@caxperts.com

